Overview

- Interfaces
- Manufacturing
- Power

Systems Engineering

- Holistic
 - Finance
 - Customer needs
 - Lifecycle
- Interdisciplinary
- Project management
 - Manage complexity
 - Evolution
- Safety
 - Reliability
 - Redundancy

http://en.wikipedia.org/wiki/Systems_engineering

Important issues

- Requirements
- Manufacturability
- Maintainability
- Packaging
- Power
- Interfaces
- Testing

Specifications (what the system must do)

Bandwidth, latency

Accuracy (difference between measured and truth)

Resolution (smallest change that can be detected)

Repeatability (standard deviation of multiple observations)

same operator, conditions, day, machine

Reproducibility (standard deviation of multiple observations)

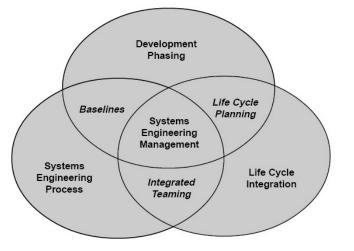
different operator, conditions, day, machine

Constraints (what the system must not do)

Power, size, weight

Must not stop running for within 24 hours on +9V Must not be bigger than 5 by 3 by 1 inch Must not weight more than 1 lbs software development costs, Must not cost more than \$100,000 memory available, Must not need more than 2 KiB RAM or 32 KiB ROM time-table.

Must not take more than 1 month to produce



Requirements Document.

states what the system will do. serve as an agreement between you and your clients legally binding contract easy to read and understand by others unambiguous, complete, verifiable, and modifiable It does not state how the system will do it.

Sample Outline

- 1. Overview
 - 1.1. Objectives: Why are we doing this project? What is the purpose?
 - **1.2. Process:** How will the project be developed?
 - 1.3. Roles and Responsibilities: Who will do what? Who are the clients?
 - **1.4. Interactions with Existing Systems:** How will it fit in?
 - **1.5. Terminology:** Define terms used in the document.
 - **1.6. Security:** How will intellectual property be managed?

2. Function Description

- **2.1. Functionality:** What will the system do precisely?
- **2.2. Scope:** List the phases and what will be delivered in each phase.
- 2.3. Prototypes: How will intermediate progress be demonstrated?
- **2.4. Performance:** Define the measures and describe how they will be determined.
- **2.5. Usability:** Describe the interfaces. Be quantitative if possible.
- 2.6. Safety: Explain any safety requirements and how they will be measured.

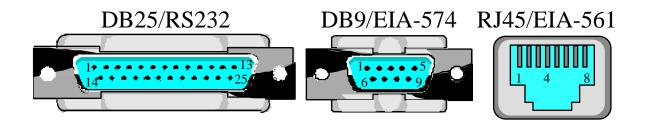
3. Deliverables

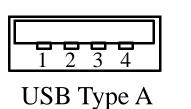
- 3.1. Reports: How will the system be described?
- 3.2. Audits: How will the clients evaluate progress?


3.3. Outcomes: What are the deliverables? How do we know when the system is done?

Interfaces

- Connector
- Voltage/Current/Capacitance
- Format
- Synchronization







Robust systems

Add timeouts to wait loops

Add periodic check of proper operation

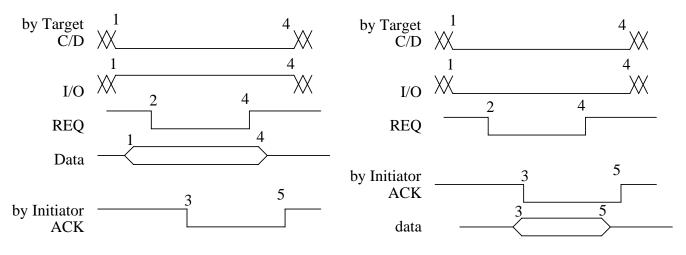
COP

Periodic interrupt watch dog

Handshake methods

Synchronous, tied to clock Partially asynchronous Consumer can slow down/stop Interlocked

From Target to Initiator



From Initiator to Target

Standard values for 5% resistors range from 10 Ω to 22 M Ω . We can multiply a number in Table A3.2 by powers of 10 to select a standard value 5% resistor.

10	11	12	13	15	16	18	20	22	24	27	30
33	36	39	43	47	51	56	62	68	75	82	91

Table A3.2. Standard resistor values for 5% tolerance

10pF	100pF	1000pF	0.010µF	0.10µF	1.0µF	10µF
12pF	120pF	1200pF	0.012µF	0.12µF	1.2µF	
15pF	150pF	1500pF	0.015µF	0.15µF	1.5µF	
18pF	180pF	1800pF	0.018µF	0.18µF	1.8µF	
22pF	220pF	2200pF	0.022µF	0.22µF	2.2µF	22µF
27pF	270pF	2700pF	0.027µF	0.27µF	2.7µF	
33pF	330pF	3300pF	0.033µF	0.33µF	3.3µF	33µF
39pF	390pF	3900pF	0.039µF	0.39µF	3.9µF	
47pF	470pF	4700pF	0.047µF	0.47µF	4.7µF	47uF
56pF	560pF	5600pF	0.056µF	0.56µF	5.6µF	
68pF	680pF	6800pF	0.068µF	0.68µF	6.8µF	
82pF	820pF	8200pF	0.082µF	0.82µF	8.2µF	

Table A3.3. Standard capacitor values for 10% tolerance

Energy storage for typical AA-sized batteries (50 mm tall by 14 mm diameter).

┙.	0 1		<u> </u>	/
	Battery	Voltage (V)	Energy (mAh)	Туре
	Alkaline	1.5	2000	Primary
	Lithium	1.5	3000	Primary
	NiCad	1.2	1200	Secondary
	NiMH	1.2	1800	Secondary
	Li-ion	3.6	1900	Secondary

Table A3.4. Energy storage for different battery type

Additional feedback

1) How was the mix between simulation and real microcontroller? Want more real 9S12 labs?

2) How was the TRobot competition?

3) How was the in-lab programming quiz? Was it fair?

4) Did the on-line HW help you understand the material?